JOSAM 22100 SERIES COATED CAST IRON COMBINATION ROOF DRAIN AND OVERFLOW DRAIN WITH CAST IRON DOMES, WEJLOC NON-PUNCTURING CLAMP RINGS WITH INTEGRAL GRAVEL STOPS, INTEGRAL CAST IRON STANDPIPE IN CAST IRON DECK FLANGE AND DUAL NO-HUB BOTTOM OUTLETS.

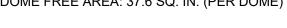
## **ROOF DRAIN**

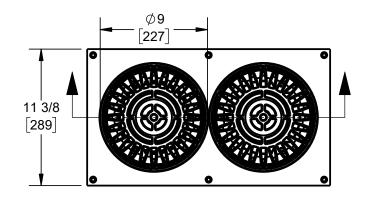
CONBINATION DRAIN/OVERFLOW

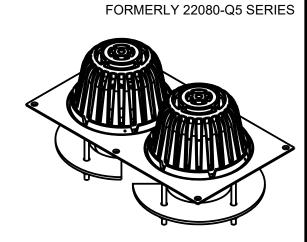
**SERIES** 

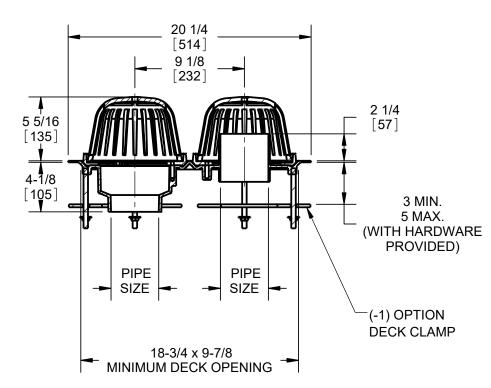
22100

DOME FREE AREA: 37.6 SQ. IN. (PER DOME)









## \*\* -10 EXTENSION 1" STANDARD

2"	PIPE SIZE	-20	GALVANIZED CAST IRON PARTS
3"	PIPE SIZE	-23	ROUGH BRONZE DOME
4"	PIPE SIZE	-33	STAINLESS MESH SCREEN COVERED DOME
		-IRMA	PEFORATED STAINLESS STEEL EXTENSION
-1	DECK CLAMP ASSEMBLY	-VP	SECURED DOME
-10	FIXED EXTENSION COLLAR, CAST IRON ( SPECIFY HEIGHT ** )	-21	GALVANIZED CAST IRON DOME ONLY
-19	CLAMP COLLAR W/PERF. STAINLESS STEEL GRAVEL GUARD		

DATE OF LAST CHANGE: 7/05/22 BT

DIMENSIONS ARE SUBJECT TO MANUFACTURERS TOLERANCES AND CHANGE WITHOUT NOTICE. WE CAN ASSUME NO RESPONSIBILITY FOR USE OF SUPERSEDED OR VOID DATA.



**NOTES**