## **Submittal Data**

PROJECT:	UNIT TAG:	QUANTITY:
	TYPE OF SERVICE:	
REPRESENTATIVE:	SUBMITTED BY:	DATE:
ENGINEER:	APPROVED BY:	DATE:
CONTRACTOR:	ORDER NO.:	DATE:



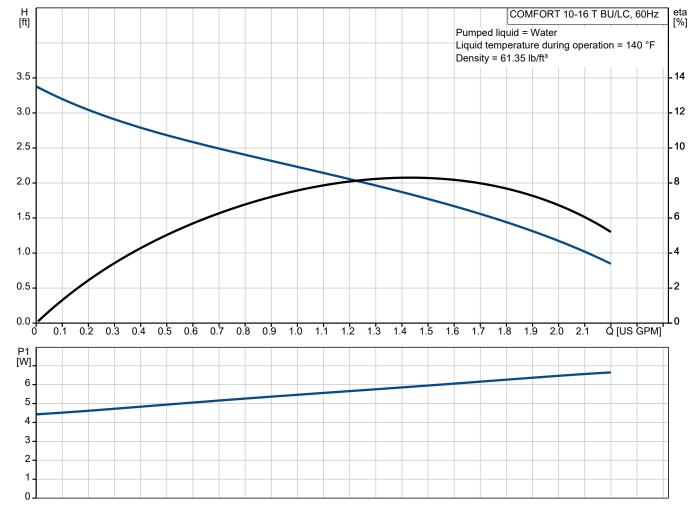
#### Note! Product picture may differ from actual product

## COMFORT 10-16 T BU/LC

COMFORT is an efficient circulator designed for hot-water recirculation in domestic buildings with a dedicated return line. It features a built-in temperature sensor and control modes to limit heat losses.

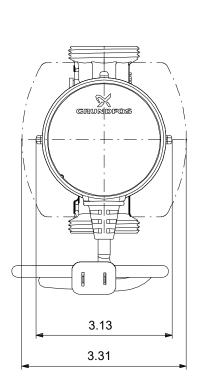
Conditions of Service		Pump Data		
Liquid:	Water	Liquid temperature range: Pipe connection: Product number:	34.9 179.6 °F	
Temperature:	140 °F		1 1/4" NPSM	
Specific Gravity:	0.985		92957794	

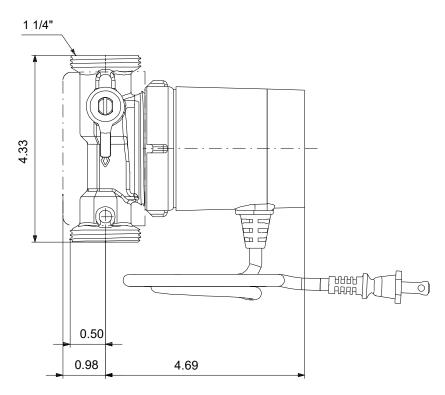
Motor Data	
Max. power input:	6 W
Mains frequency:	60 Hz
Enclosure class:	IP44
Thermal protection:	ELEC



1

# Submittal Data





### Materials:

Pump housing: Brass

**ASTM C28500** 

Impeller: Composite



Company name: Created by: Phone:

**Date:** 02/07/2025

Qty. | Description

1 COMFORT 10-16 T BU/LC



Note! Product picture may differ from actual product

Product No.: 92957794

COMFORT T pumps are efficient circulators designed for hot-water recirculation in domestic buildings with a dedicated return line. The pumps are compatible with all types of water heater tanks, tankless systems, solar or heat pumps regardless of whether the system has mixing or tampering valves installed or not.

The pump features a compact housing and a permanent magnet with an integrated control unit. The spherical rotor, equipped with an impeller, ensures optimal functionality supported by a robust single-bearing ball system. The drinking-water approved brass pump housing guarantees both safety and reliability.

COMFORT T offers a temperature control mode that automatically activates the pump when the internal temperature sensor detects that the water temperature drops below a certain level. The control mode automatically adjusts the on/off temperature based on the maximum temperature measured in the system.

Installing the product is made easy with the included isolating and check valves, as well as the line cord for electrical connection. The line cord requires no ground connection in the socket due to the pump having double insulation.

### The product offers:

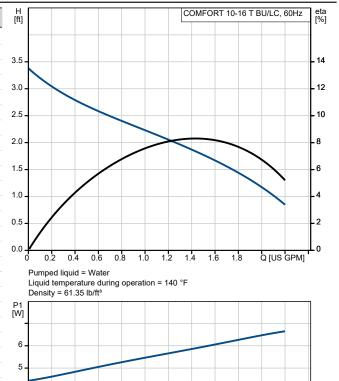
- QH performance designed for single and multi-family homes, depending on the required duty point to accommodate for heat losses in specific pipe layout.
- Low power consumption and silent operation.
- Compliance with pipe manufacturer's flow velocity limit recommendations due to a low operating flow, for  $\frac{1}{2}$ " and  $\frac{3}{4}$ " copper or PEX pipes.
- Eco brass pump housing and stainless-steel rotor that provide safe and reliable operation.
- Drinking-water approval, enabling the product to meet unlimited water hardness requirement.
- A design that makes it easy to clean limescale and foreign deposits by removing the pump head.
- Dry-running protection to prevent failure if system runs out of water.
- Multiple installation positions, even with the pump head pointing downwards.
- A pump head designed to fit all brass pump housings of the same design from different brands (such as WILO, LOWARA, LAING and VORTEX). The design enables easy installation and removes the need to replace the pump housing and drain the system.
- Easy installation with included line cord for electrical connection which does not require ground connection in the socket due to the pump having double insulation.
- Isolating and check valves for reduced installation cost.
- Insulation shell for reduced heat loss.
- An optional venting flange, providing a simple way to vent or drain the system without the need for permanently installing an additional venting valve.
- Fittings for pipe connections in different sizes and types.



Company name: Created by: Phone:

**Date:** 02/07/2025

Description	Value
General information:	
Product name:	COMFORT 10-16 T BU/LC
Product No:	92957794
EAN number:	5715467953299
Price:	
Technical:	
Rated flow:	1.45 US GPM
Rated head:	1.841 ft
Max. head:	5.25 ft
TF class:	95
Approvals:	UL,CSA
Materials:	
Pump housing:	Brass
	ASTM C28500
Impeller:	Composite
	PES+30% GF
Installation:	
Maximum operating pressure:	145.04 psi
Type of connection:	1 1/4" NPSM
Pipe connection:	1 1/4" NPSM
Pressure rating for connection:	PN 10
Port-to-port length:	4 3/8 in
Liquid:	
Pumped liquid:	Water
Liquid temperature range:	34.9 179.6 °F
Selected liquid temperature:	140 °F
Density:	61.35 lb/ft <sup>3</sup>
Electrical data:	
Max. power input:	6 W
Mains frequency:	60 Hz
Rated voltage:	1 x 115-230 V
Current in speed 3:	0.1 A
Enclosure class (IEC 34-5):	IP44
Insulation class (IEC 85):	F
Ex-protection standard:	NONE
Thermal protec:	ELEC
Cable type:	Connecting cord with plug
Type of cable plug:	NEMA 1-15P
Controls:	
Operation mode include:	Temperature
Others:	
Net weight:	3.07 lb
Gross weight:	3.4 lb
Country of origin:	DE
Custom tariff no.:	8413.70.2005



3 **-**2 **-**