Model 350ASTDA



Application

Designed for installation on water lines in fire protection systems to protect against both backsiphonage and backpressure of polluted water into the potable water supply. Model 350ASTDA shall provide protection where a potential health hazard does not exist. Incorporates metered by-pass to detect leaks and unauthorized water use.

Standards Compliance (Horizontal & Vertical)

- ASSE® Listed 1048
- AWWA Compliant C510 (with gates only) and C550
- UL® Classified
- C-UL® Classified
- FM® Approved
- CSA® Certified B64.5
- Approved by the Foundation for Cross Connection Control and Hydraulic Research at the University of Southern California
- Meets the requirements of NSF/ANSI/CAN 61*
- *(0.25% MAX. WEIGHTED AVERAGE LEAD CONTENT)

By-Pass Backflow Assembly 3/4" Model 950XLD

Materials

Main valve body	304L Stainless steel
Access covers	304L Stainless steel
Internals	Stainless steel, 300 Series NORYL™
Fasteners & springs	Stainless Steel, 300 Series
Elastomers	EPDM (FDA approved)
Polymers	Buna Nitrile (FDA approved) NORYL™

Features

Sizes: 2 1/2",	3", 4", 6", 8", 10"	
Maximum workin	g water pressure	175 PSI
Maximum workin	g water temperature	140°F
Hydrostatic test p	350 PSI	
End connections	(Grooved for steel pipe)	AWWA C606
	(Flanged)	ANSI B16.42
		Class 150

Dimensions & Weights (do not include pkg.)

MOD	E	WEIGHT											
350ASTDA SIZE			OS&Y GXF)		OS&Y GXG)	BUTT	TH ERFLY S (GXG)	WITH BUTTERFLY VALVES (FXG)					
in.	mm	lbs.	kg	lbs.	kg	lbs.	kg	lbs.	kg				
2 1/2	65	126	57	116	53	93	42	103	47				
3	80	143	65	131	60	97	44	110	50				
4	100	218	99	198	90	101	46	123	56				
6	150	352	160	322	147	164	74	194	88				
8	200	667	303	613	278	350	159	373	169				
10	250	885	401	827	375	463	210	521	236				



(SHOWN WITH OPTIONAL FLANGED END BUTTERFLY VALVES)

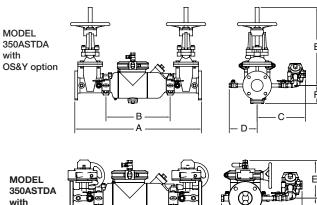
Options (Suffixes can be combined)

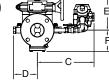
- V F	options (ounixes can be combined)									
		-	with flanged end OS & Y gate valves (standard)							
	LM	-	less water meter							
		-	with gallon meter (standard)							
	CFM	-	with cu ft meter							
	CMM	-	with cu meter meter							
	G	-	with grooved end OS&Y gate valves							
	FG	-	with flanged inlet gate connection and							
			grooved outlet gate connection							
	PI	-	with Post Indicator Gate Valves							
	BG	-	with grooved end butterfly valves with integral							
			supervisory switches							
	BF	-	with flanged end butterfly valves with integral							
			supervisory switches							
	RV	-	with By-pass on right hand side							

Accessories

BF option

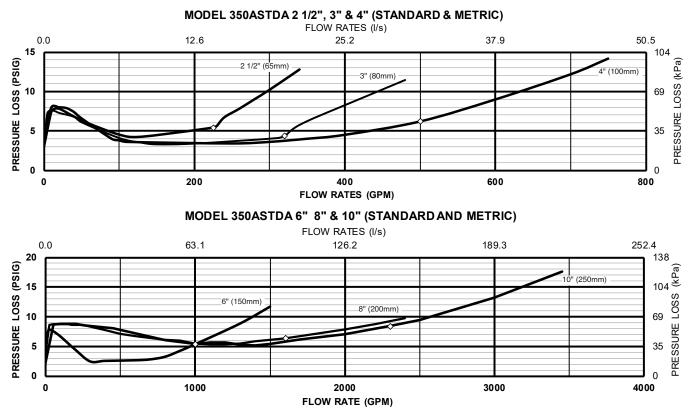
- □ Repair kit (rubber only)
- □ Thermal expansion tank (Model XT)
- □ OS & Y Gate valve tamper switch (OSY-40)





MOE	EL	DIMENSION (approximate)																	
350AS SIZ		А		A WI BUTTEI VALV	RFLY	GA	ESS TE VES	с	_	C)	E OS8 OPE		E OS& CLOS		E WI BUTTE VALV	RFLY	F	-
in	mm	in	mm	in	mm	in	mm	in	mm	in	mm	in	mm	in	mm	in	mm	in	mm
2 1/2	65	31 7/8	810	28 3/4	730	n/a	n/a	12	305	7 1/4	184	17 3/4	451	15 3/8	391	8 1/4	210	5	127
3	80	32 7/8	835	29 3/8	746	n/a	n/a	12	305	7 1/4	184	20 1/4	514	17	432	8 1/4	210	5	127
4	100	34 7/8	886	30 1/4	768	n/a	n/a	12	305	8	203	22 1/2	572	18 1/4	464	9	229	5	127
6	150	43 1/2	1105	36 1/2	927	n/a	n/a	10 1/2	267	10	254	30 1/2	775	24 1/4	616	10 1/4	260	6	152
8	200	52 3/4	1340	45 3/4	1162	n/a	n/a	15 1/8	384	11	279	37	940	28 1/2	724	18 1/2	470	8 3/8	213
10	250	55 3/4	1416	49 3/4	1264	n/a	n/a	15 1/8	384	12	305	45 5/8	1159	34 3/4	883	18 1/2	470	8 3/8	213

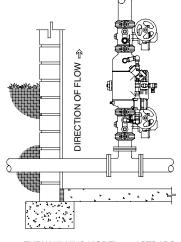
Rev. Q Date: 08/20 Document No. BF-350ASTDA Product No. Model 350ASTDA Patent zurn.com/patents



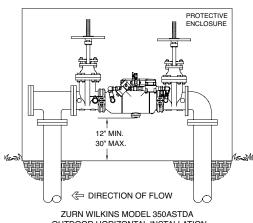
Typical Installation

Local codes shall govern installation requirements. Unless otherwise specified, the assembly shall be mounted at a minimum of 12" (305mm) and a maximum of 30" (762mm) above adequate drains with sufficient side clearance for testing and maintenance. The installation shall be made so that no part of the unit can be submerged.

Capacity thru Schedule 40 Pipe (GPM)									
Pipe size	5 ft/sec	15 ft/sec							
2 1/2"	75	112	149	224					
3"	115	173	230	346					
4"	198	298	397	595					
6"	450	675	900	1351					
8"	780	1169	1559	2339					
10"	1229	1843	2458	3687					
12"	1763	2644	3525	5288					



ZURN WILKINS MODEL 350ASTDABG INDOOR VERTICAL INSTALLATION



OUTDOOR HORIZONTAL INSTALLATION

Specifications

The Double Check Detector Backflow Prevention Assembly shall be certified to NSF/ANSI/CAN 61, ASSE® Listed 1048, and supplied with full port gate valves. The main body and access cover shall be 304L Stainless Steel, the seat ring and check valve shall be NoryI™, the stem shall be stainless steel (ASTM A 276) and the seat disc elastomers shall be EPDM. The first and second check valves shall be accessible for maintenance without removing the device from the line. The Double Check Detector Backflow Prevention Assembly shall be a ZURN WILKINS Model 350ASTDA.