

# Model 375AST

# **Reduced Pressure Principle Assembly**

### **Application**

Designed for installation on potable water lines to protect against both backsiphonage and backpressure of contaminated water into the potable water supply. The Model 375AST provides protection where a potential health hazard exists. Ideal for use where lead-free\* valves are required.

# **Standards Compliance**

- ASSE® Listed 1013
- · AWWA Compliant C511 (with gates only), and C550
- FM® Approved
- · UL® Classified
- · C-UL® Classified
- · CSA® Certified B64.4
- · cUPC® Listed
- Approved by the Foundation for Cross Connection Control and Hydraulic Research at the University of Southern Cali-
- Meets the requirements of NSF/ANSI/CAN 61\*
- \*(0.25% MAX. WEIGHTED AVERAGE LEAD CONTENT)

### **Materials**

Main Valve Body 304L Stainless steel Access covers 304L Stainless steel

Coatings FDA Approved electrostatic epoxy

finish

Stainless steel, 300 Series NORYL™ Internals

Fasteners & Springs Stainless Steel, 300 Series Seal rings EPDM (FDA approved) O-rings Buna Nitrile (FDA approved) Sensing line Stainless Steel, braided hose

#### **Features**

Sizes: 2 1/2", 3", 4", 6", 8", 10"

Maximum working water pressure 175 PSI Maximum working water temperature 140°F Hydrostatic test pressure 350 PSI

End connections

(Grooved for steel pipe) AWWA C606 (Flanged bolt pattern) **ASME B16.42** Class 150

# Dimensions & Weights (do not include pkg.)

			WEIGHT												
MODEL 375AST SIZE		WITH- OUT GATES		WITH NRS GATES (GXF)		WITH OS&Y GATES (GXF)		WITH NRS GATES (GXG)		WI OS GA <sup>-</sup> (G)	&Y TES	VAL	TH ERFLY VES (G)	WITH BUTTERFLY VALVES (GXF)	
in.	mm	lbs.	kg	lbs.	kg	g lbs. kg		lbs.	kg	lbs.	kg	lbs.	kg	lbs.	kg
2 1/2	65	41	19	102	46	120	54	92	42	110	50	87	39	97	44
3	80	42	19	119	54	137	62	107	49	125	57	91	41	104	47
4	100	43	20	176	80	212	96	156	71	192	87	95	43	117	53
6	150	71	32	288	130	346	157	258	117	316	143	158	71	188	85
8	200	177	80	579	263	661	300	539	244	607	275	361	164	407	185
10	250	177	80	784	356	880	399	732	332	822	373	458	208	516	234







Options (Suffixes can be combined)

with flanged end NRS gate valves (standard)  $\Box$ ☐ FSC with epoxy coated wye type strainer (flanged

only)  $\sqcap$  G

with grooved end NRS gate valves □ GF with grooved inlet gate connection and

flanged outlet gate connection

with flanged inlet gate connection and □ FG grooved outlet gate connection

with flanged end OS&Y gate valves □ OSY with grooved end OS&Y gate valves □ OSYG -

with grooved end butterfly valves with integral □ BG

supervisory switches

□ BF with flanged end butterfly valves with integral supervisory switches

\*New Connected Products. Search ZCSM-PF on Zurn.com for details.

#### Accessories

□ Connected Pressure Monitor (Model ZCSM-PF)\*

☐ Connected Flow Meter Option (Model ZCSM-BTM must

be ordered with Model ZCSM-PF)\* ☐ Repair kit (rubber only)

☐ Thermal expansion tank (Model XT)

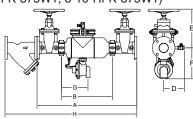
☐ OS & Y Gate valve tamper switch (OSY-40)

Air gap (Model AG)

QT-SET Quick Test Fitting Set 

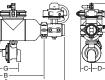
Wireless Monitor Retrofit Kit for conversion of existing model 375 (212-6-RFK-375W1, 8-10-RFK-375W1)

> MODEL 375AST with NRS & FSC option





Relief Valve discharge port: 2 1/2" - 6" - 2.75 sq. in. 8" - 10" - 3.69 sq. in.





		DIMENSION (approximate)																							
375	DEL AST ZE	А		A WIT BUTTE VALV	RFLY	B LES GAT VALV	Έ	С		С	)	E NRS G	SATE	OS OPE		OS8 CLOS		E WIT BUTTER VALVE	RFLY	F		G	i	Н	
in.	mm	in.	mm	in.	mm	in.	mm	in.	mm	in.	mm	in.	mm	in.	mm	in.	mm	in.	mm	in.	mm	in.	mm	in.	mm
2 1/2	65	31 7/8	810	28 3/4	730	16 5/8	422	4 1/2	114	7 1/4	184	11 1/2	292	17 3/4	451	15 3/8	391	8 1/4	210	9 3/4	248	8 5/8	219	42	1067
3	80	32 7/8	835	29 3/8	746	16 5/8	422	4 1/2	114	7 1/4	184	12 3/4	324	20 1/4	514	17	432	8 1/4	210	9 3/4	248	8 5/8	219	43 1/2	1105
4	100	34 7/8	886	30 1/4	768	16 5/8	422	4 1/2	114	8	203	14 1/2	368	22 1/2	572	18 1/4	464	9	229	9 3/4	248	8 5/8	219	50	1270
6	150	43 1/2	1105	36 1/2	927	22 1/4	565	5 1/2	140	10	254	18	457	30 1/2	775	24 1/4	616	10 1/4	260	10 3/4	273	11 1/4	286	61 5/8	1565
8	200	52 3/4	1340	45 3/4	1162	29 1/2	749	9 1/4	235	11	279	21 1/8	537	37	940	28 1/2	724	18 1/2	470	15 5/8	397	13 1/4	337	77 1/8	1959
10	250	55 3/4	1416	49 3/4	1264	29 1/2	749	9 1/4	235	12	305	24 3/4	629	45 5/8	1159	34 3/4	883	18 1/2	470	15 5/8	397	13 1/2	343	85 3/8	2169

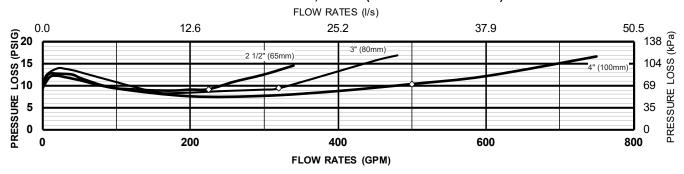
Zurn Industries, LLC | Wilkins

1747 Commerce Way, Paso Robles, CA U.S.A. 93446 Ph. 855-663-9876, Fax 805-238-5766

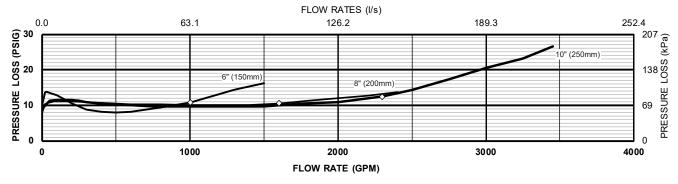
www.zurn.com

Rev. N Date: 12/22 Document No. BF-375AST Product No. Model 375AST Patent zurn.com/patents

# MODEL 375AST 2 1/2", 3" & 4" (STANDARD & METRIC)



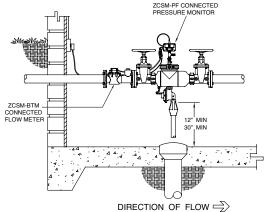
### MODEL 375AST 6", 8" & 10" (STANDARD AND METRIC)



#### **Typical Installation**

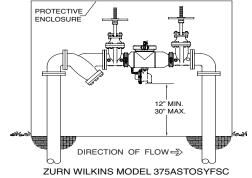
Local codes shall govern installation requirements. Unless otherwise specified, the assembly shall be mounted at a minimum of 12" (305mm) and a maximum of 30" (762mm) above adequate drains with sufficient side clearance for testing and maintenance. The installation shall be made so that no part of the unit can be submerged.

Capacity thru Schedule 40 Pipe (GPM)											
Pipe size	5 ft/sec	7.5 ft/sec	10 ft/sec	15 ft/sec							
2 1/2"	75	112	149	224							
3"	115	173	230	346							
4"	198	298	397	595							
6"	450	675	900	1351							
8"	780	1169	1559	2339							
10"	1229	1843	2458	3687							
12"	1763	2644	3525	5288							



#### INDOOR INSTALLATION

(375AST with ZCSM-PF Connected Pressure Monitor and ZCSM-BTM Connected Flow Meter accessories)



# **OUTDOOR HORIZONTAL INSTALLATION**

# **Specifications**

The Reduced Pressure Principle Backflow Prevention Assembly shall be certified to NSF/ANSI/CAN 61, ASSE® Listed 1013, and supplied with full port gate valves. The main body and access cover shall be 304L Stainless Steel, the seat ring and check valve shall be NORYL™, the stem shall be stainless steel (ASTM A 276) and the seat disc elastomers shall be EPDM. The checks and the relief valve shall be accessible for maintenance without removing the device from the line. The Reduced Pressure Principle Backflow Prevention Assembly shall be a ZURN WILKINS Model 375AST.