STIEBEL ELTRON

Simply the Best

Mini_™ Series

THERMOSTATIC & MECHANICAL
POINT-OF-USE ELECTRIC TANKLESS
FOR HANDWASHING



Small & Reliable Water Heating for Handwashing

Simple and easy to install

Mini™ water heaters can be located above or below the fixture with water connections pointing up or down. No pressure relief valve, drains, or circulating pumps are needed.

Industry-leading dry-fire protection

Flow switch control ensures a Mini™ will not dry-fire. Additionally, all Mini™ water heaters are equipped with a safety high-limit with manual reset for the utmost in safety. The combination of meticulous German engineering and the best available materials ensures that every Mini™ is the highest quality. Nobody can compare with our exceptional reliability record and customer support services!

Liming-resistant Direct Coil™ Technology

The Mini™ was the first of our tankless water heaters in the U.S. and Canada to feature our Direct Coil™ heating system. The efficient nichrome heating elements contained in the glassfiber reinforced heating chamber are designed to silently vibrate on each start-up. This self-cleaning action confers superior limescale resistance and increased longevity. Designed for many years of trouble-free service. installation after installation has proven the Mini™ has the lowest failure rates of any tankless water heater in the industry.




online.



Mini-E™: Conforms to CAN/CSA Std. C22.2 No. 64

Certified to ANSI/UL Tested and certified by WQA against NSF/ Mini*: Conforms to CAN/CSA E335-1 & free compliance.





Thermostatic Mini™-E Models

Mini[™]-E thermostatic water heaters are electronically controlled versions of our famous mechanical Mini[™] water heaters.

The thermostatic electronic control gives them additional features beyond the capabilities of the mechanical Mini™ models.

Code-compliant warm water output

The electronic control board in conjunction with an automatic flow rate control allows Mini™-E models to maintain an accurate outlet water temperature, even with pressure fluctuations in the water supply. This makes them eligible for installation where output temperatures must be limited by code.

Adjustable output temperatures

Mini[™]-E models are factory set to deliver water at 100 °F (38 °C), but can be field adjusted to a different temperature by the installer and secured to the new setting.

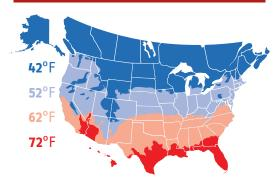
Multiple sink capability

Mini[™]-E models 6-2 and 6-3 can be plumbed to supply warm water for hand washing to two sinks in warm climates.

Booster capability

Because the Mini[™]-E accepts incoming water up to 122 °F (50 °C), it's a perfect booster for a sink far from the main hot water source. It will supply warm water almost immediately and will shut off once hot water arrives from the remote source and the boost is no longer needed. Its small size can be an asset for installation.

This guide shows possible point-of-use fixture or fixtures for use with each Mini™ or Mini™-E. Use actual achievable flow rates to determine if a particular model and size will deliver the temperature and flow rate required for the installed fixture.



FIXTURES & FLOW RATES

SHOWING POSSIBLE MODEL SUITABILITY

TEMP. FOR MAX. FLOW RATE CALCULATION

(Range 0.5-1.5)







Inlet water temperatures shown are an average for each zone, and may vary both seasonally and by exact location.

Mini™ electric tankless water heaters are the ideal choice for point-of-use handwashing applications.

The Mini™ has been sold in the U.S. for closing in on 20 years, and in Europe for longer. For all of those years the failure rate has been less than one-half of one percent. Ask the competition what their failure rate is.



Simply the Best

Sizing Guide

42°F

52°F

62°F

72°F

Mini_™ 2-1/Mini_™-E 2-1 |

Min. activation 0.21 GPM | Internally restricted to 0.32 / 0.40 GPM

MAX. FLOW RATE

POSSIBLE FIXTURE TYPES

0.3 GPM

0.3 GPM 0.3 / 0.4 GPM

iPM

0.3 / 0.4 GPM

Mini. 2.5-1 | Min. activation 0.40 GPM

Mini.-E 2.5-1 | Min. activation 0.30 GPM

MAX. FLOW RATE

POSSIBLE FIXTURE TYPES

0.3 GPM
Mini-E only

0.4 GPM

0.6 GPM

0.9 GPN

Mini 3-1 | Min. activation 0.40

Mini, -E 3-1 OR Mini, -E 3-3 | Min. activation 0.30 GPM

MAX. FLOW RATE

POSSIBLE FIXTURE TYPES

0.4 GPM

0.5 GPM

0.7 GPM

1.1 GPM

Mini. 3.5-1 OR Mini. 4-2 | Min. activation 0.40

Mini -E 3.5-1 OR Mini -E 4-2 OR Mini -E 4-3 | Min. activation 0.30 GPM

MAX. FLOW RATE

POSSIBLE FIXTURE TYPES

0.5 GPM

0.6 GPM

0.85 GPM

1.3 GPM

Mini_-E 6-3 | Min. activation 0.30 GPM

MAX. FLOW RATE
POSSIBLE FIXTURE TYPES

0.8 GPM

1 GPM

1.3 GPM

2.1 GPM

Mini 6-2 | Min. activation 0.77 GPM

Mini -E 6-2 | Min. activation 0.48 GPM

MAX. FLOW RATE

POSSIBLE FIXTURE TYPES

0.8 GPM

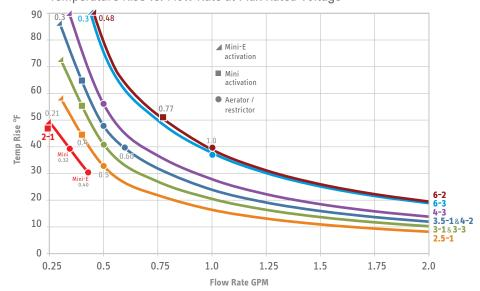
1 GPM

1.4 GPM

Mini:

2.2 GPM

Temperature Rise vs. Flow Rate at Max Rated Voltage





Simply the Best

Technical Data

MECHANICAL MODELS > Item no. THERMOSTATIC MODELS > Item no.	Mini _{1M} 2-1 231045 Mini _{1M} -E 2-1 236011	Mini _™ 2.5-1 232098 Mini _™ -E 2.5-1 236135	Mini _{1M} 3-1 220816 Mini _{1M} -E 3-1 236010	Mini _™ -E 3-3 206427	Mini _™ 3.5-1 232099 Mini _™ -E 3.5-1 236136	Mini _™ 4-2 222039 Mini _™ -E 4-2 236009		Mini™-E 4-3 206428	Mini _™ 6-2 220817 Mini _™ -E 6-2 236008		Mini ™- E 6-3 206429
Phase - 50/60 Hz	1										
Voltage ¹	120 V	120 V	120 V	277 V	120 V	240 V or 208 V		277 V	240 V or 208 V		277 V
Wattage	1.8 kW	2.4 kW	3.0 kW	3.0 KW	3.5 kW	3.5 kW	2.6 kW	4.1 KW	5.7 kW	4.3 kW	5.5 KW
Amperage draw	15 A	20 A	25 A	11 A	29 A	15 A	13 A	15 A	24 A	21 A	20 A
Min. recommended circuit breaker size ²	15 A (SP)	20 A (SP)	25 A (SP)	15 A (SP)	30 A (SP)	15 A (DP)		15 A (SP)	25 A (DP)		20 A (SP)
Min. recommended wire size (copper)	14/2 AWG	12/2 AWG	10/2 AWG	14/2 AWG	10/2 AWG	14/2 AWG		14/2 AWG	10/2 AWG		12/2 AWG
Min. flow to activate											
Mechanical units	0.21 GPM 0.8 l/min	0.40 GPM 1.5 l/min	0.40 GPM 1.5 l/min		0.40 GPM 1.5 l/min	0.40 GPM 1.5 l/min			0.77 GPM 2.9 l/min		
Thermostatic units	0.21 GPM 0.8 l/min	0.30 GPM 1.15 l/min	0.30 GPM 1.15 l/min	0.30 GPM 1.15 l/min	0.30 GPM 1.15 l/min	0.30 GPM 1.15 l/min		0.30 GPM 1.15 l/min	0.48 GPM 1.8 l/min		0.30 GPM 1.15 l/min
Water temp. range	Electronic units are adjustable from 86-122°F / 30-50°C										
Energy Factor (EF) (Mechanical / Thermostatic)	0.98 / 0.97 (UEF)	1.0 / 0.99	0.99 / 0.99	1.0	0.99 / 0.99	0.99 / 1.0		1.0	0.99 / 1.0		1.0
Dimensions & Weight	H 6½" / 165 mm x W 7½" / 190 mm x D 3¼" / 82 mm 3.44 lb / 1.56 kg										
Water volume in unit	0.026 gal / 0.1 l										
Working pressure	150 psi / 10 BAR										
Tested to pressure	300 psi / 20 BAR										
Water connections 4	3/8" O.D. flexible braided stainless steel hose connectors										

Mini[™] 2-1 is internally restricted to 0.32 GPM / 1.2 l/min. Mini[™]-E 2-1 is internally restricted to 0.40 GPM / 1.5 l/min.

Mini[™] 2-1, 2.5-1, 3-1 & Mini[™]-E 2-1, 3-1 ship with a 0.5 GPM pressure compensating flow-reducer/aerator that must be installed.

Mini™ 3.5-1, 4-2 & Mini™-E 4-2 ship with a 0.66 GPM pressure compensating flow-reducer/aerator that must be installed.

Mini™ 6-2 ships with a 1.0 GPM pressure compensating flow-reducer/aerator that must be installed.


Mini™-E 6-2 ships with two 0.5 GPM pressure compensating flow-reducer/aerators that must be installed, plus an additional 1.0 GPM pressure compensating flow-reducer/aerator for use if plumbed to 1 sink.

¹ Nominal mains voltage is 110-120V and 220-240V.

³ Copper must be used. Conductors should be sized to maintain a voltage drop of less than 3% under load.

⁴ Mechanical units suitable for supply with cold water only. Thermostatic units can accept inlet water of 122°F.





ISO 9001



STIEBEL ELTRON

17 West Street
West Hatfield, MA 01088
TOLL FREE 800.582.8423
PHONE 413.247.3380
FAX 413.247.3369
info@stiebel-eltron-usa.com
www.stiebel-eltron-usa.com

Printed on recycled chlorine-free paper with soy-based inks. #18-9.2024

10 years leakage

& 3 years parts.

Complete warranty

online.

²This is our recommendation for overcurrent protection sized at 100% of load. Check local codes for compliance if necessary. Tankless water heaters are considered a non-continuous load.